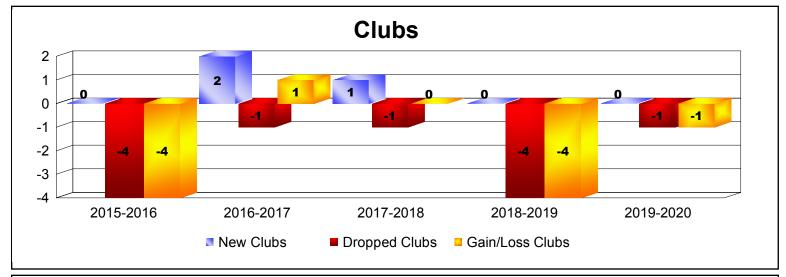
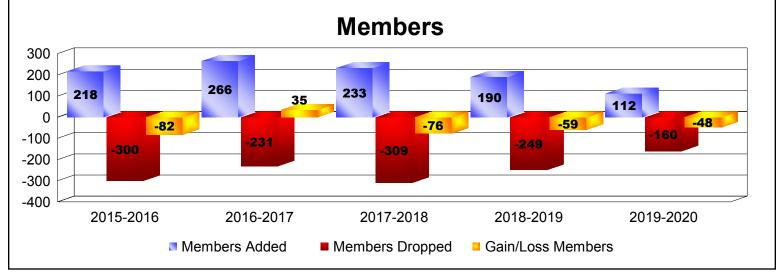
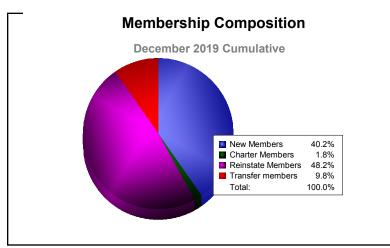
District 35 O

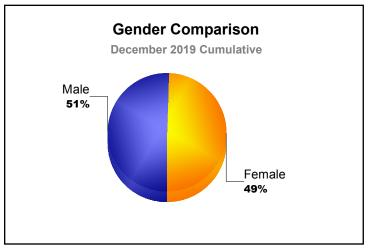
As of December 2019 Cumulative

Year	New Clubs	Dropped Clubs	Gain/ Loss Clubs	New Members	Charter Members	Reinstate Members	Transfer Members	Total Member Added	Total Members Dropped	Gain/ Loss Members
2015-2016	0	-4	-4	143	29	15	31	218	-300	-82
2016-2017	2	-1	1	185	49	5	27	266	-231	35
2017-2018	1	-1	0	170	27	14	22	233	-309	-76
2018-2019	0	-4	-4	153	4	11	22	190	-249	-59
2019-2020	0	-1	-1	45	2	54	11	112	-160	-48
Average	1	-2	-2	139	22	20	23	204	-250	-46









MBR0065 Page 1 of 1 1/6/2020 4:33:59AM